

### HIGH PERFORMANCE VERTICAL TURNING CENTER



### **V400**/M/P · **V400-2SP**





### PUMA V400 SERIES

The compact vertical turning center has a small footprint and is ideal for heavy-duty machining operations and for achieving long term accuracies. Its powerful spindle drives, meehanite casting and integral box guideway construction provide unsurpassed stability and rigidity.







#### ENHANCED TURNING CAPACITY

These machines have exceptional machining capabilities and are able to deliver the optimum in productivity for customers.

#### HIGH RELIABILITY

To facilitate heavy duty machining and optimize chip flow, the machine's base has been streamlined.

#### **USER FRIENDLY DESIGN**

The bed structure has been redesigned to enable high chip volumes to be disposed of quickly and efficiently. For operator comfort and convenience the height of the operation panel can be adjusted.

# BASIC STRUCTURE | MACHINING AREA

The machine's integral box guideway bed design ensures vibration-free performance and facilitates heavy duty and high precision cutting.

#### **Robust bed construction**

A Meehanite cast iron bed and integral box guideways provide the rigid foundation needed for superior precision, heavy duty cutting and reliability. The heavilyribbed and innovative bed design provides unsurpassed rigidity and , as a result, delivers exceptional accuracies and repeatability's and superior surface finishes.

Travel distance (X/Z axis)

**268/488** mm 10.55 / 19.21 inch

#### **Rapid traverse** (X/Z axis)

**20/24** m/min 787.4 / 944.9 ipm



#### **PUMA** V400P

The PUMA V400P vertical turning center is a productivity powerhouse with Roller-type LM guides, impressive rapid rates and fast acceleration/deceleration.

**Power of axis motor** (X / Z axis)


**3/7** kW

**Rapid traverse** (X / Z axis)

**24** m/min

#### **Roller type LM guideways**

Roller type LM guideways and upgraded ervo motors along with a Meehanite cast ron bed with rigid heavy-rib structure, leliver outstanding productivity.



Machinining time for brake disc





\* Internal test result

### MACHINING AREA

Wide machining area for larger/more diverse workpieces.


#### (A) Max. turning diameter

**PUMA** V400(P) / M

**Ø496/420** mm 19.53/16.54 inch

(B) Max. turning length

**461/400** mm 18.15/15.75 inch



# SPINDLE | TURRET

High reliability and rigidity with an improved base and spindle motor assembly. The cartridge type spindle with A2#8 spindle nose is highly capable and is easy to maintain. The extremely rigid coupled bearing assembly supports heavy workpieces and helps reduces thermal growth over long machining runs and extended operation.

Max. spindle speed

3000 r/min

Max. spindle power ( S6 25%)

26 kW 34.9 Hp

# TURRET

The servo turret facilitates faster indexing and accurate positioning.

The large 12 station heavy duty turret features a large diameter Curvic coupling and has a heavy duty design with unsurpassed rigidity. Turret rotation, acceleration and deceleration etc., are all controlled by a reliable high-torque servo motor. Unclamping and rotation are virtually simultaneous. The machine's fast indexing response reduces the total part cycle times.

#### Index time (11-station swivel)

### **0.15** s

#### No. of tool station

**PUMA** V400(P) / V400-2SP

**12/12+12** ea **PUMA** V400 / V400-2SP

8/8+8 ea ....

PUMA V400M : BMT65P







#### **Rotary tool head**

The rotary tool head ensures high rigidity and accuracy by simultaneously facilitating dual contact between the rotary tool head face and the tool holding insert (called Preci-flex adapter) flange face as well as its the tool head pocket taper.



# **STANDARD** OPTIONAL SPECIFICATIONS

A range of options is available to suit individual requirements.

Description	Features	PUMA V400 series
	305 mm (12 inch)	•
	380 mm (15 inch)	0
Chuck (LEFT / RIGHT)	Hydraulic chuck & actauating cylinder	•*1)
	None	0
Jaw (LEFT / RIGHT)	Soft Jaws	•
	Hardened & Ground Hard Jaws	0
	Dual Pressure Chucking	0
Chucking option	Chuck Clamp Confirmation	0
Coolant pump	1.5 bar	•
	4.5 / 7 / 10 / 14.5 bar	0
	High Coolant Interface	0
	Oil Skimmer(Belt type)	0
Coolant options	Coolant chiller(circulation type) <sup>2)</sup>	0
	Coolant Pressure Switch	0
	Side chip conveyor(Left)_Hinged type	0
	Side chip conveyor(Left)_Magnetic scraper	0
Chip Conveyor	Rear chip conveyor_Hinged type	0
	Rear chip conveyor_Magnetic scraper	0
	Chip Bucket (220L / 300L)	0
	Flushing coolant	0
Chip processing options	Air blower	0
	Air Gun	0
	Coolant Gun	0
	Auto door with safety edge	0
	Automatic side door	0
Automatic configuration	Tool Setter	0
	Work & Tool Counter	0
	PMC I/O MODULE TYPE	0
Robot Interface	PROFIBUS-DP TYPE	0
	Coolant Level Switch : Sensing Level - Low	0
	Quick Change Tooling(CAPTO)	0
	High Torque Spindle With Gear Box	0
	Straddle Tool_Servo Type	0
	Cooant Pump_4.0 kW_2.0 Mpa	0
	Automatic Top Door	0
	Automatic Side Door	0
Customized Special Option	Flushing Coolant_Special Specification	0
	Raised Column_50 mm	0
	Chuck Type_4 Jaw_T-Slot	0
	Additional Hydraulic A/B Line	0
	Rotary Cylinder_For Air Limit Sensing	0
	Raised Level Plate_110 / 160 / 200 mm	0
	Rotary Type Window Wiper_Eletrical	0

Please contact your DN Solutions representative for detailed machine information.

6

1) In case of chuck specification change, it may be necessary to replace the chuck cylinder.

2) Coolant chiller is highly recommended to prevent temperature rise and minimize thermal deformation, when using a water-insoluble coolant or high-pressure coolant system of which the power is over 1.5 kw.

• Standard O Optional X N/A

Fire Safety
 There is a high risk of fire when using non-water-soluble cutting fluids, processing flammable materials, neglecting the controlled and careful use of coolants and modifying the machine without the consent of the manufacturer. Always check the SAFETY GUIDELINES carefully before using the machine.

# **DN SOLUTIONS FANUC i PLUS**

DN Solutions Fanuc i Plus maximizes customer productivity and convenience.

### 15" Screen + New OP

DN Solutions Fanuc i Plus' operation panel enhances operating convenience by incorporating common-design buttons and layout. It features a Qwerty keyboard for fast and easy data input and operation.

#### **DN Solutions Fanuc i Plus**

- 15-inch color displayIntuitive and user-friendly design

#### **USB and PCMCIA card QWERTY** keyboard

- EZ-Guide i standard Ergonimic operator panel 2MB Memory



#### iHMI touchscreen

iHMI provides an intuitive interface that uses a touchscreen for quick and easy operation.

#### **Range of applications**

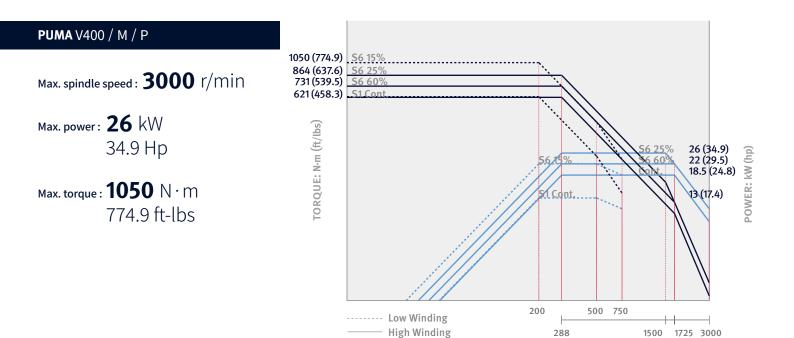
Providing various applications related to planning, machining, improvement and utility, for customer convenience.

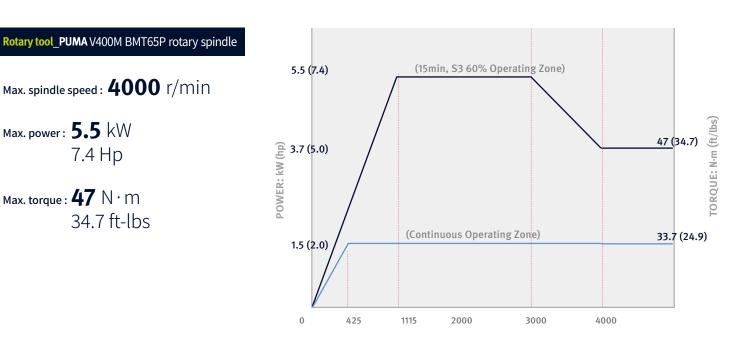


FANUC

### NUMERIC CONTROL SPECIFICATIONS

			PUMA V400 / P	PV400M	PV400-2SP
Division	Item	Specifications	DN Solutions Fanuc i Plus	DN Solutions Fanuc i Plus	DN Solutions Fanuc i Plus
Controlled axis	Controlled paths		1 Path	1 Path	2 Path
	Controlled axes		2 (X,Z)	3 (X,Z,C)	4 (X1,Z1+X2,Z2)
	Simultaneously controlled axes		2 axes	3 axes	2 axes (each path)
Data input/ output	Fast data server		0	0	0
	Memory card input/output		•	•	•
	USB memory input/output		•	•	•
	Larger capacity memory_2GB	Note *2) Available Option only with 15" Touch LCD (iHMI Only)	<b>() *2)</b>	<b>○*2)</b>	<b>○ *2)</b>
Interface function	Embedded Ethernet		•	•	•
	Fast Ethernet		0	0	0
Tunction	Enhanced Embedded Ethernet function	•	•	•	
Oneration	DNC operation	Included in RS232C interface.	•	•	•
Operation	DNC operation with memory card		•	•	•
Program input	Workpiece coordinate system	G52 - G59	•	•	•
Feed function	AI contour control I	G5.1 Q_, 40 Blocks	•	•	•
	AI contour control II	G5.1 Q_, 200 Blocks	0	0	0
	EZ Guidei (Conversational Programming	•	•	•	
Operation Guidance Function	iHMI with Machining Cycle	Note *1) Only with 15" Touch LCD standard	<b>○*1)</b>	<b>○*1)</b>	⊖ <b>*</b> 1)
	Multi path function	Supporting 2 or 3 path machine	۲	•	•
	EZ WORK		•	•	•
Setting and display	CNC screen dual display function		•	•	•
Network	FANUC MTConnect		*	*	*
	FANUC OPC UA		*	*	*
Others	Disalaurrit	15" color LCD	•	•	•
	Display unit	15" color LCD with Touch Panel	0	0	0
	Part program storage size & Number of registerable programs	5120M(2MB)_1000 programs	•	•	•





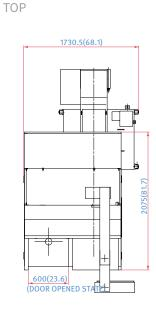
SPINDLE SPEED: r/min

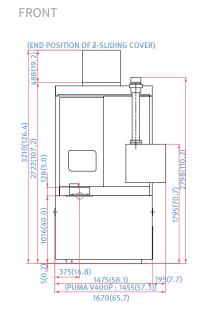
SPINDLE SPEED: r/min

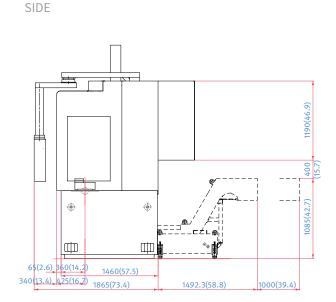
## EXTERNAL DIMENSIONS

Unit : mm (inch)

#### **PUMA** V400/M/P





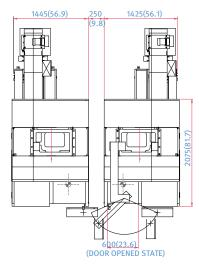


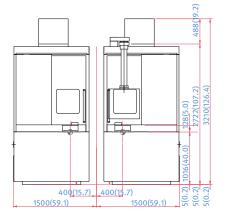
#### **PUMA** V400-2SP

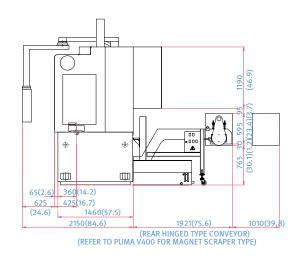
TOP



SIDE





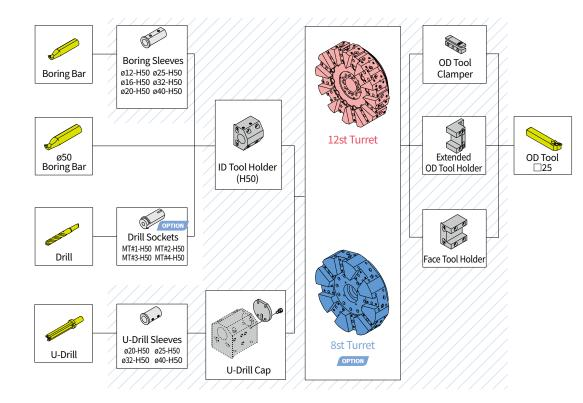


# TOOLING SYSTEM

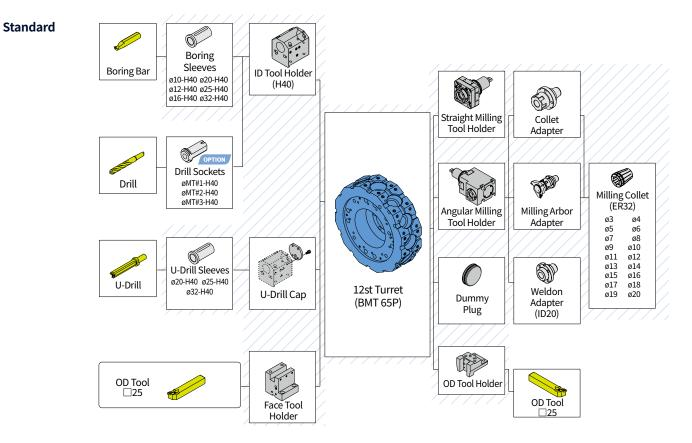
Unit:mm (inch)

#### **PUMA** V400 / M / P

Standard

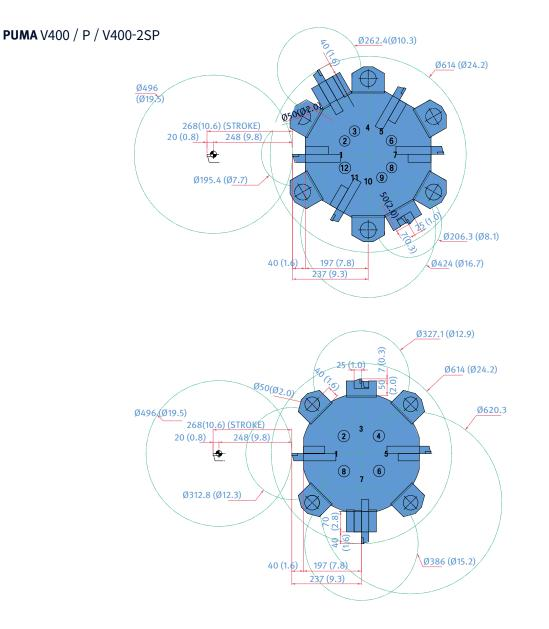


#### **PUMA** V400-2SP

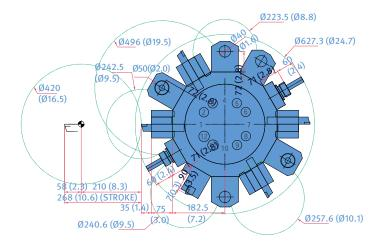


# TOOL INTERFACE

Unit:mm (inch)

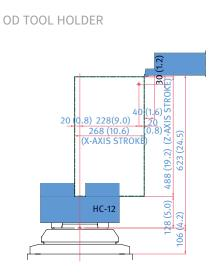


**PUMA** V400M



## WORKING RANGE

#### PUMA V400 / P / V400-2SP



40 (1.5) (2.6) 90 (3.5) 268 (10.6) (X-AXIS STROK8) (X-AXIS STROK8) (X-AXIS STROK8)

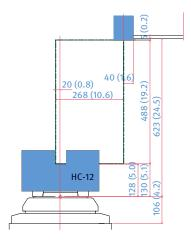
HC-12

128 (5.0) 4

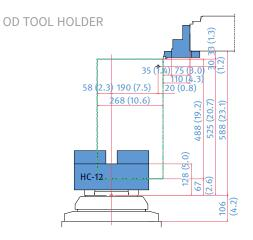
106 (4.2)

EXTENDED OD TOOL HOLDER

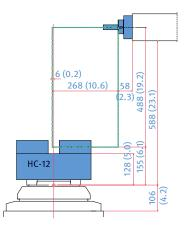
ID TOOL HOLDER

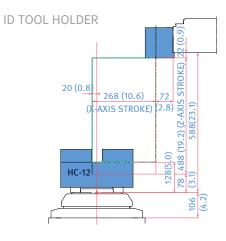


#### **PUMA** V 400M

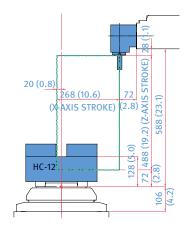


STRAIGHT MILLING TOOL HOLDER





ANGULAR MILLING TOOL HOLDER



# MACHINE SPECIFICATIONS

### PUMA V400 series

Description			Unit	PUMA V400	PUMA V400M	PUMA V400P	PUMA V400-2SP
	Swing over be	ed	mm (inch)	610 (24.0)			
Capacity	Swing over saddle		mm (inch)	500 (19.7)			
	Recom. turnir	Recom. turning diameter		305 (12.0)			
	Max. turning diameter		mm (inch)	496 (19.5)     420 (16.5)     496 (19.5)     496 (1			496 (19.5)
	Max. turning length		mm (inch)	461 (18.1)	400 (15.7)	461 (18.1)	461 (18.1)
	Chuck size		inch	12			
Travels	:	X-axis	mm (inch)	268(10.6)			
	Travel distance	Z-axis	mm (inch)	488 (19.2)			
	_	C-axis	deg		360		
Feedrates	Rapid traverse	X-axis	m/min (ipm)	20 (787.4)	20 (787.4)	24 (944.9)	20 (787.4)
		Z-axis	m/min (ipm)	24 (944.9)	24 (944.9)	24 (944.9)	24 (944.9)
		C-axis	r/min	-	50	-	-
	Max. Spindle	Max. Spindle speed r/min		3000			
	Max. spindle power (S6 25% / S6 60% / S1 cont.) kW (Hp)		kW (Hp)	26/22/18.5 (34.9/29.5/24.8)			
	Max. spindle t	corque	N∙m (ft- lbs)	864 (637.6)			
Spindle	Spindle nose		ASA	A2-8			
	Spindle beari (Front)	Spindle bearing diameter mm (Front) (inch)		130 (5.1)			
	Main spindle (C-axis)	indexing angle	deg	-	0.001	-	-
	No. of tool sta	itions	ea	12{8}	12	12	12+12{8+8}
	OD tool size	OD tool size mm (ind		25 x 25 (1.0 X 1.0)			
Furret	Turret Indexing time(1st swivel) sec		sec	0.15			
	Rotary tool sp	Rotary tool spindle speed		-	4000	-	-
	Rotary tool spindle motor		kW (Hp)	-	3.7/2.2 (5.0/3.0)	-	-
Power Source	Electric powe (rated capacit	r supply cy)	kVA	40.26	44.66	44.66	77.01
Machine dimensions	Length x Width		mm (inch)			2910 x 2075 (114.6 X 81.7)	
	Height mm (		mm (inch)	3210 (126.4)			
	Weight		kg (lb)	6000 (13227.5)		12000 (26455.1)	
Control	NC system			DN Solutions Fanuc i Plus			

### 

The DN Solutions promise, MACHINE GREATNESS, has two important meanings. The first is simple: DN Solutions makes great machines. The second is a challenge to our end-users. With a product line that is this comprehensive, accurate and reliable, we equip our customers to machine greatness. **The big question:** *Why should you choose DN Solutions over other options?* 

Here's why…



WHAT YOU MAKE AND HOW YOU MAKE IT MATTERS—SO MAKE IT GREAT WITH DN SOLUTIONS.

#### **UNBEATABLE MACHINES**

You won't find a more comprehensive range or a better combination of value, performance and reliability anywhere else.

# READILY AVAILABLE - ANYWHERE IN THE WORLD

Machining centres (including 5-axis machines), lathes, multi-tasking turning centres and mill-turn machines, and horizontal borers with best-in-class specifications are all available…ready to install.

#### **ROBUST PRODUCT LINE**

We offer an impressive range of machine models and hundreds of configurations. Whatever your machining needs and requirements, there's a DN Solutions for you.

#### **EXPERT SERVICE**

Our dedicated, experienced and knowledgeable team is totally committed to improving your productivity, growth and success.

### RESPONDING TO CUSTOMERS ANYTIME, ANYWHERE

### **DN Solutions Global Network**

DN Solutions provides systems-based professional support services, before and after the machine tool sale, by responding quickly and efficiently to customers. By supplying spare parts, product training, field service and technical support, we provide the expert care, attention and assistance our customers expect from a market leader.

Global sales and service support network		51	<b>Technical centers</b> Technical center, Sales support, Service support, Parts support						
4	Corporations	200	Service posts						
155	Dealer networks	3	Factories						
United States									

# CUSTOMER SUPPORT AND SERVICES

#### We're there for you whenever you need us.

We help our customers operate at maximum efficiency by providing them with a range of tried, tested and trusted services - from pre-sales consultancy to post-sales support.



### Field services

- On-site service
- Machine installation and testing
- Scheduled preventive maintenance
- Machine repair service



### Training

- Programming, machine setup and operation
- Electrical and mechanical maintenance
- Applications engineering



#### Parts supply

- Supplying a wide range of original DN Solutions spare parts
- Parts repair service

### **Technical support**

- Supports machining methods and technology
- Responds to technical queries
- Provides technical consultancy



*Head Office* 22F T Tower, 30, Sowol-ro 2-gil Jung-gu, Seoul, Korea, 04637 Tel +82-2-6972-0370/0350 Fax+82-2-6972-0400

#### **DN Solutions America**

19A Chapin Road, Pine Brook New Jersey 07058, United States Tel: +1-973-618-2500 Fax: +1-973-618-2501

### *DN Solutions Europe* Emdener Strasse 24, D-41540

Dormagen, Germany Tel: +49-2133-5067-100 Fax: +49-2133-5067-111

#### **DN Solutions India**

No.82, Jakkuar Village Yelahanka Hobil, Bangalore-560064 Tel: + 91-80-2205-6900 E-mail: india@dncompany.com

#### dn-solutions.com

*DN Solutions China* Room 101,201,301, Building 39 Xinzhuan Highway No.258 Songjiang District China Shanghai (201612) Tel: +86 21-5445-1155 Fax: +86 21-6405-1472

Sales inquiry sales@dncompany.com

..... \* For more details, please contact DN Solutions.

\* Specifications and information contained within this catalogue may be changed without prior notice.

###